

# Marshalls – A History



Marshalls is the UK's leading hard landscaping manufacturer, and we have supplied some of the most prestigious landmarks in the UK with hard landscaping since the 1890's. Market leader in our field Marshalls supplies superior natural stone and concrete hard landscaping products along with water management, street furniture and walling solutions for a demanding construction industry.

Marshalls brand values are based on trust, honesty and integrity in all of its activities. Our mission is to create better landscapes by bringing to life the landscaping visions of architects, contractors, town planners and civil engineers.







1

# Why Choose Marshalls?



Marshalls are specialists in the supply of shelters for schools. We have many years experience in supplying to the education sector and understand the needs of our customers. We offer a wide range of shelters, cycle shelters, cycle racks & stands and outdoor classrooms. The range features product for all types of project and to suit any budget. We offer nationwide coverage on all our products.

With this experience and wide product offer, Marshalls can take the stress out of what can be a time consuming and disruptive project. We like to work closely with our customers and make sure that things run as smoothly as possible and they receive the best service possible. With over 120 years in business, Marshalls are proud of the exceptional service that we deliver. Customers can take reassurance in this as Marshalls will continue to support them post purchase.

#### Free Site Visit

A free site visit from one of our experienced technical consultants is available, with no obligation to buy. They will assess your needs and make suggestions on the best product for your requirements. From this initial visit we can then pull together a quotation and discuss the next steps of the project if you are happy.

#### 10 Year Warranty

Marshalls offer a 10 year warranty on products which feature the zinc rich primer and polyester powder coated finish. The warranty covers the product against rust and corrosion. If the product is correctly maintained and starts to rust or corrode within this period, then we will come to site and repair the product.

#### Installation

Marshalls offer a complete installation service on all our shelters. Our experienced team are CRB checked and will work with customers to ensure installations are managed in a professional manner, leading to minimal disruption on site.

## Velozone





Velozone Cycle Shelter

Velozone features a simple yet robust design offering an affordable cycle storage solution. This makes it ideal for use in educational landscapes to provide secure cycle storage as part of a sustainable travel plan.

#### Single Shelter Dimensions:


- Height: 2156mm
- Length: 4000mm or 5000mm
- Width: 1910mm
- Stores 10 cycles (4000mm) or 12 cycles (5000mm)
- Available finishes are;
  - galvanised
  - · galvanised and powder coated or
  - zinc rich primer and powder coated (comes with 10 year warranty)
- Surface fixing available
- PET Cladding
- Height adjustable feet as standard
- Optional End Panels
- For cycle stands and racks see page 11

# Velozone Cycle Compounds

Velozone cycle shelters can also be specified as cycle compounds. Two or more shelters can be placed facing each other to create open compounds. The modular feature of these shelters enables compounds of up to 200 cycles to be created.

#### Benefits:

- · Safety and security offering all round visibility
- 10 200 Cycle capacity available
- Optional Security Gates
- Optional End Panels
- Hasp and Staple for padlocking gates (padlock not included)
- Available finishes are;
  - galvanised
  - · galvanised and powder coated or
  - zinc rich primer and powder coated (comes with 10 year warranty)
- Surface fixing available
- PET Cladding
- · Height adjustable feet as standard
- For cycle stands and racks see page 11





A Series 40 cycle secure compound





A Series 40 cycle secure compound

## Saturn





Saturn Shelter, Wellington Academy

Saturn is a modern cycle shelter with capability to be extended to incorporate 100+ cycles. The stylish designs works well in all types of educational establishment and complements all styles of building.

- Height: 2800mm
- Length: 4080mm
- Width: 4800mm
- Stores 20 cycles as a single shelter but can be extended to store 100+ cycles
- Available finishes are;
  - galvanised
  - galvanised and powder coated or
  - zinc rich primer and powder coated (comes with 10 year warranty)
- Surface fixing available
- PET Cladding
- For cycle stands and racks see page 11

## Pluto



Pluto Cycle Shelter



Pluto Cycle Shelter



Pluto Cycle Shelter

Pluto is an extremely functional and robust shelter and can be installed in confined spaces. It can accommodate 10 cycles or motorcycles. The single shelter has a modular capability allowing it to be extended to create a compound for up to 100+ cycles.

- Height: 2179mm
- Length: 4000mm
- Width: 2127mm
- Stores 10 cycles as a single shelter but can be extended to store 100+ cycles
- Available finishes are;
  - galvanised
  - galvanised and powder coated or
  - zinc rich primer and powder coated (comes with 10 year warranty)
- Surface fixing available
- PET Cladding
- For cycle stands and racks see page 11

## Bankside



Bankside Bikeshed  $\mbox{\ensuremath{^{\text{\tiny T}}}}$  Cycle Shelter, London School of Economics




Bankside Bikeshed

The Bankside Bikeshed was conceived by Architect, Martin Ebert from Studio Meda as part of competition to design a cycle shelter run by Better Bankside, a business improvement district in London. The Bankside Bikeshed was nominated the winner. The minimal design is to ensure that this shelter blends in with the surrounding area and make it extremely economical per cycle space. It holds up to 24 cycles and comes with integral cycle rack and can be extended by increments of 4 cycles.

- Height: 2400mm
- · Length: 6000mm
- Width: 3600mm
- Stores 24 cycles as a single shelter but can be extended by increments of 4 cycles by adding a 1000mm extension
- Available finishes are;
  - galvanised
  - galvanised and powder coated or
  - zinc rich primer and powder coated (comes with 10 year warranty)
- Surface fixing available
- PET Cladding

## Venus



Venus is stylish shelter whose design allows for dual access cycle storage, enabling entry and storage from both sides. The shelter can be used standalone or configured as part of a compound. Up to 20 cycles can be accommodated in the single shelter, with the option of 100+ as a compound.

- · Height: 2519mm
- · Length: 4120mm
- Width: 3858mm
- Stores 20 cycles as a single shelter but can be extended to store 100+ cycles
- Available finishes are;
  - galvanised
  - galvanised and powder coated or
  - zinc rich primer and powder coated (comes with 10 year warranty)
- Surface fixing available
- PET Cladding
- For cycle stands and racks see page 11

# ADI Cycle Shelter



ADI cycle shelter



ADI cycle shelter, 40 cycles



ADI cycle shelter, 60 cycles

The versatile design of the ADI can be combined with cycle stands or racks to create a modern cycle shelter. Common arrangements include back to back and facing, allowing coverage for larger areas. It can also be used as a standard shelter to provide parent waiting areas or for covered outdoor play.

- · Height: 3040mm
- Length: 6060mm or 5060mm
- Width: 2921mm
- Stores 20 cycles as a single shelter but can be extended to store 100+ cycles
- Available finishes are;
  - galvanised
  - galvanised and powder coated or
  - zinc rich primer and powder coated (comes with 10 year warranty)
- Surface fixing available
- PET Cladding
- Flat, Pitched or Mon Curve roof available
- For cycle stands and racks see page 11

# J Series Cycle Shelter







The J Series is a highly functional and versatile cycle shelter. Its simple design allows it to be specified in a number or configurations including single, multiple and back to back shelters. A single shelter can accommodate 20 cycles but can be extended to a 100+ capacity.

#### Standard Sizes are;

- 4100mm x 3800mm
- 3900mm x 5100mm
- 3900mm x 3100mm
- 3900mm x 2100mm
- 2000mm x 5100mm
- 2000mm x 4100mm
- 2000mm x 3100mm
- 2000mm x 2100mm
- Stores 20 cycles as a single shelter but can be extended to store 100+ cycles
- Available finishes are;
  - galvanised
  - galvanised and powder coated or
  - zinc rich primer and powder coated (comes with 10 year warranty)
- Surface fixing available
- PET Cladding
- Flat, Pitched or Mon Curve roof available
- Optional End Panels
- Optional Security Gates
- For cycle stands and racks see page 11

# Cycle and Scooter Racks



#### R10 Cycle Rack

| Dimensions: | 3000 (l) x 950 (h) x 750mm (w)  |  |  |  |  |  |
|-------------|---|--|--|--|--|--|
| Capacity:   | 10 Cycles   |  |  |  |  |  |
| Fixing:     | Root or Surface   |  |  |  |  |  |
| Finish:     | Galvanised<br>Galvanised & Powder Coated<br>Zinc Primer & Powder Coated |  |  |  |  |  |
| Price from: | £235  |  |  |  |  |  |



#### R10 Junior Cycle Rack

| Dimensions: | 3000 x 600 x 500mm  |  |  |  |  |  |
|-------------|---|--|--|--|--|--|
| Capacity:   | 10 Cycles   |  |  |  |  |  |
| Fixing:     | Root or Surface   |  |  |  |  |  |
| Finish:     | Galvanised<br>Galvanised & Powder Coated<br>Zinc Primer & Powder Coated |  |  |  |  |  |
| Price from: | £185.50   |  |  |  |  |  |



Sheffield Cycle Stand - Steel

| Dimensions: | 750 x 750 x 48Ømm   |  |  |  |  |  |  |
|-------------|---|--|--|--|--|--|--|
| Capacity:   | 2 Cycles  |  |  |  |  |  |  |
| Fixing:     | Root or Surface   |  |  |  |  |  |  |
| Finish:     | Galvanised<br>Galvanised & Powder Coated<br>Zinc Primer & Powder Coated |  |  |  |  |  |  |
| Price from: | £24   |  |  |  |  |  |  |

Also available with Sign Strip or Tapping Bar



Sheffield Cycle Stand - Stainless Steel

| Dimensions: | 750 x 750 x 48Ømm                           |  |  |  |  |  |
|-------------|---|--|--|--|--|--|
| Capacity:   | 2 Cycles                                    |  |  |  |  |  |
| Fixing:     | Root or Surface                             |  |  |  |  |  |
| Finish:     | 316 Stainless Steel<br>Brushed Satin Finish |  |  |  |  |  |
| Price from: | £45   |  |  |  |  |  |



DSR/10 & DSR/20 Scooter Rack

| Dimensions: | 800 x 1100mm / 2000 x 800mm   |  |  |  |  |  |
|-------------|---|--|--|--|--|--|
| Capacity:   | 10 or 20 Scooters   |  |  |  |  |  |
| Fixing:     | Surface   |  |  |  |  |  |
| Finish:     | Galvanised<br>Galvanised & Powder Coated<br>Zinc Primer & Powder Coated |  |  |  |  |  |
| Price from: | £390  |  |  |  |  |  |



SSR/10 Scooter Rack

| 2000 x 850mm  |  |  |  |  |  |
|---|--|--|--|--|--|
| 10 Scooters   |  |  |  |  |  |
| Surface   |  |  |  |  |  |
| Galvanised<br>Galvanised & Powder Coated<br>Zinc Primer & Powder Coated |  |  |  |  |  |
| £390  |  |  |  |  |  |
|   |  |  |  |  |  |

# BykeBin™ Cycle Locker

The BykeBin cycle locker is an excellent solution to providing secure cycle parking. Its unique design allows it to be used in multiple configurations. Up to six BykeBins can be installed in the same space as one car parking bay.

Height: 1250mm Length: 1650mm Width: 960mm

- Each product is manufactured using recycled plastic content. The percentage depends on which colour is chosen. The lighter the colour the less recycled material used. Black contains 100% recycled material
- Easy to clean and requires minimal maintenance as it will not rust or corrode
- Available in 12 colours which can be found in the swatches
- Supplied with padlock, 4 ground fixing bolts and incorporating a built in cycle security fixing bracket
- Features two hooks for hanging personal possessions
- All fixings and metalwork supplied are manufactured from stainless steel
- A padlock cover bracket is available as an optional extra
- Fixing holes are pre-drilled for ease of installation
- Additional advertising panels can be supplied if required
- Manufactured from rigid polyethylene.





Security fixing bracket



Personal effects hooks



Padlock cover



Emerald





















Graphics panel

# Gullwing Shelter



Gullwing Shelter, Farnham and Horton Grange Children's Centre, Farnham



Gullwing Shelters are ideal for creating covered outdoor play or seating areas. It is supplied complete with guttering system as standard. The modern design provides a stunning feature to playgrounds and will add versatility to the school landscape.

- Height: 2493mm
- Length: 8350mm
- Width: 3729mm
- Available finishes are;
  - galvanised
  - · galvanised and powder coated or
  - zinc rich primer and powder coated (comes with 10 year warranty)
- Surface or sub surface fixing available
- PET Cladding
- Flat, Pitched or Mon Curve roof available
- For cycle stands and racks see page 11

## J Series Shelter



J Series Shelter

As well as being a fantastic cycle shelter, the J Series can be used to create covered outdoor play or waiting areas. The wide range of sizes means there is a standard option to suit most applications. Used as a standalone shelter or fitted close to a classroom, J Series can allow schools to add extra teaching and play space cost effectively.

Standard Sizes are;

- 4100mm x 3800mm
- 3900mm x 5100mm
- 3900mm x 3100mm
- 3900mm x 2100mm
- 2000mm x 5100mm
- 2000mm x 4100mm
- 2000mm x 3100mm2000mm x 2100mm
- Available finishes are;
  - galvanised
  - · galvanised and powder coated or
- zinc rich primer and powder coated (comes with 10 year warranty)
- Surface fixing available
- PET Cladding
- Flat, Pitched or Mon Curve roof available

# Sun Web Outdoor Classroom



The Sun Web is a robust and versatile outdoor classroom. It is ideal for use in playgrounds to provide sheltered areas for teaching and play during break times. The use of sheltered areas can help to encourage social interaction amongst children. The modular design allows up to four sections to be joined together.

- Height: 2700mm
- · Length: 4900mm
- Width: 2900mm (single module)
- Choice of 1, 2, 3 or 4 module solution
- Available finishes are;
  - galvanised
  - galvanised and powder coated or
  - zinc rich primer and powder coated (comes with 10 year warranty)
- Surface fixing available
- PET Cladding or 3mm powder coated steel

## Petal Outdoor Classroom



The Petal is a fun and vibrant shelter which is ideal for nursery and primary schools. Complete with integral seating, the Petal shelter can be used as an outdoor classroom where teachers can conduct lessons or reading sessions. It can also be used by children during recreational breaks encouraging them to play and interact with one another.

- · Height: 2224mm
- · Length: 2996mm
- · Width: 6361mm
- · Available finishes are;
  - galvanised
  - · galvanised and powder coated or
  - zinc rich primer and powder coated (comes with 10 year warranty)
- Surface fixing available
- · 3mm powder coated steel cladding

## Timber Outdoor Classrooms



Outdoor Classroom with Wheelchair Access



Outdoor Classroom



Outdoor Classroom with Drawing Boards and Chimes Included

Outdoor classrooms can be either be free standing structures or constructed affixed to an existing building. Outdoor classrooms feature a pitch roof in a16mm triple walled, UV protective, polycarbonate sheeting, and are supplied complete with a sectioned deck floor base. Side panels can be either full tongue and groove panels or open spindles. Standard sizes are shown, but bespoke specifications can be easily commissioned. Options include open sides without panels, floors without decking and seating. It is also possible to include play panels, musical panels, musical instruments and drawing boards.

#### Standard Sizes:

- 4m width x 3m length
- 4m width x 6m length
- 4m width x 8m length
- 4m width x 10m length

## Timber Outdoor Classrooms



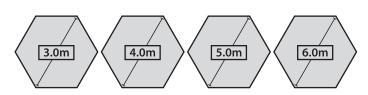
Pavilion with Spindle Panels and Bitumen Shingle

Shelters and Pavilions are attractive, functional and versatile and a structure can be commissioned to suit almost any purpose, any space and any budget. Structures feature hipped roofs and are supplied with a bitumen shingle tile as standard, durable, low maintenance and offering exceptional weathering properties these tiles are available in four colours: dark green, terracotta, grey, and black. All shelters and pavilions are supplied with a sectioned, deck floor base. Side panels can be either full tongue and groove panels or open spindles. Hexagonal shelters are provided with timber benches, these can be included in pavilions on request. Standard sizes are shown, but bespoke



Hexagonal Shelter with Spindle Panels and Bitumen Shingle Roof

specifications can be easily commissioned. Alternative roofing materials include shiplap board, timber shingle, and thatch.





Shelter with Bitumen Shingle Roof

| Product<br>Description     | Size<br>(m) | Step | Spindle | Tong &<br>Groove | Decking | Seating | Entrance<br>Ramp |
|----------------------------|-------------|------|---------|------------------|---------|---------|------------------|
| Outdoor Class Room         | Bespoke     |      |         |                  |         |         |                  |
| Pavilion                   | Bespoke     |      |         |                  |         | •       |                  |
| Hexagonal Shelter          | 3/4/5/6     |      |         |                  |         |         |                  |
| Shelter (Traditional Roof) | Bespoke     |      |         |                  |         |         |                  |

#### How to Order – Call us on 0870 600 2425

- 1. We recommend that one of our Technical Consultants visits you to discuss your requirements and look at the site to identify any potential issues. The will assess the site and make a recommendation based on your requirements.
- 2. Once a visit has been undertaken, we can supply you with a quotation for the product, and if you require it, installation. Our installation team are highly competitive and know our product extremely well, so we would always prefer that you utilise this service. All our team are experienced in working in schools and have been subject to CRB (Criminal Records Bureau) checks. Sites will be managed carefully ensuring that the surrounding areas are safely secured to prevent child access. Importantly the surrounding area will be restored to its original state upon completion.
- 3. If you are happy with your quotation, please contact our sales team and notify them that you wish to proceed with your order. Please provide a purchase order as confirmation of approval to proceed.

#### **CONTACT DETAILS**

Sales Office: 0870 600 2425 Email: msf.sales@marshalls.co.uk

Website: www.marshalls.co.uk/commercial/street-furniture

# £50 halfords voucher with every Shelter purchased FOR A LIMITED TIME ONLY

Cycling is a great way to get children to be more active and improve their wellbeing. As part of a well structured sustainable travel plan, cycling is great for school children of any. To encourage this in schools, Marshalls are offering a £50 Halfords voucher with every shelter. This is not limited to a single purchase, for every shelter purchased, we will issue a £50 vouchers. The offer is available for a limited time only. So don't delay in placing your order.

The vouchers can be used by the school at their discretion, but typical uses could be a raffle to raise money for further cycling improvements or used to purchase equipment for the school.

To qualify for the vouchers the following terms and conditions must be met;

- 1. Only shelters featured in the brochure are covered by this promotion.
- 2. Offer not to be used in conjunction with any other offers.
- 3. Offer applies to each shelter purchased.
- 4. Vouchers will only be supplied upon project completion and receipt of payment.
- 5. Vouchers may have expiration date and will not be reissued should date lapse prior to use by recipient.
- 6. No cash alternative will be offered.
- 7. Offer valid on orders placed before 31st March.
- 8. Marshalls reserve the right to change or remove the offer without notice.



Creating Better Landscapes

Landscape House, Premier Way, Lowfields Business Park, Elland HX5 9HT A SUBSIDIARY OF MARSHALLS PLC © COPYRIGHT MARSHALLS 2014